
The FT Money Global Strategy Service Empowerment Through Knowledge



The 53rd Contrary Opinion Forum

May 20th 2015

Eoin Treacy

FullerTreacyMoney.com

The FT Money Global Strategy Service Empowerment Through Knowledge



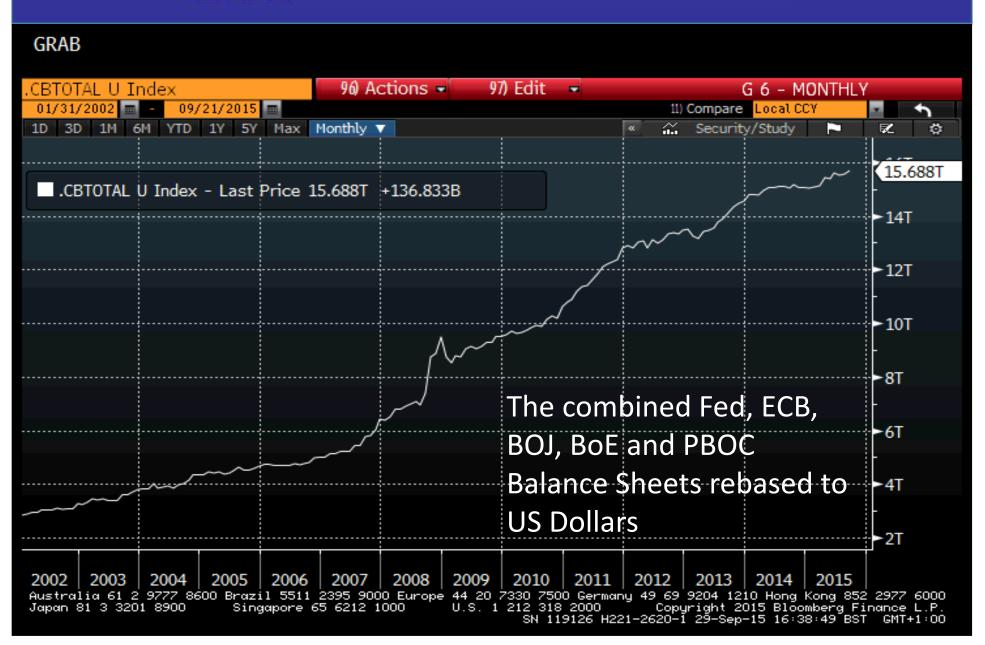


Empowerment Through Knowledge





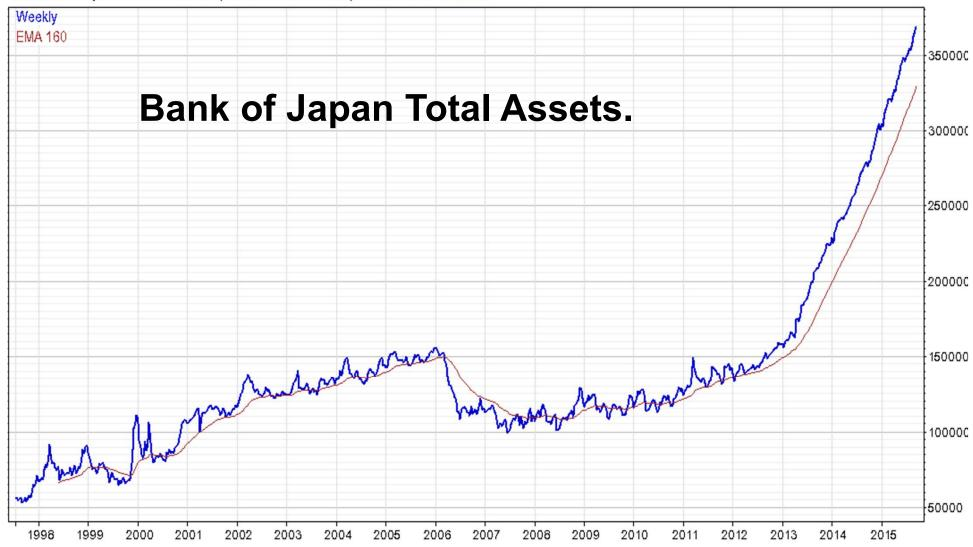
Empowerment Through Knowledge





Empowerment Through Knowledge

Bank of Japan Total Assets (BJACTOTL Index) 368251.50 2485.4

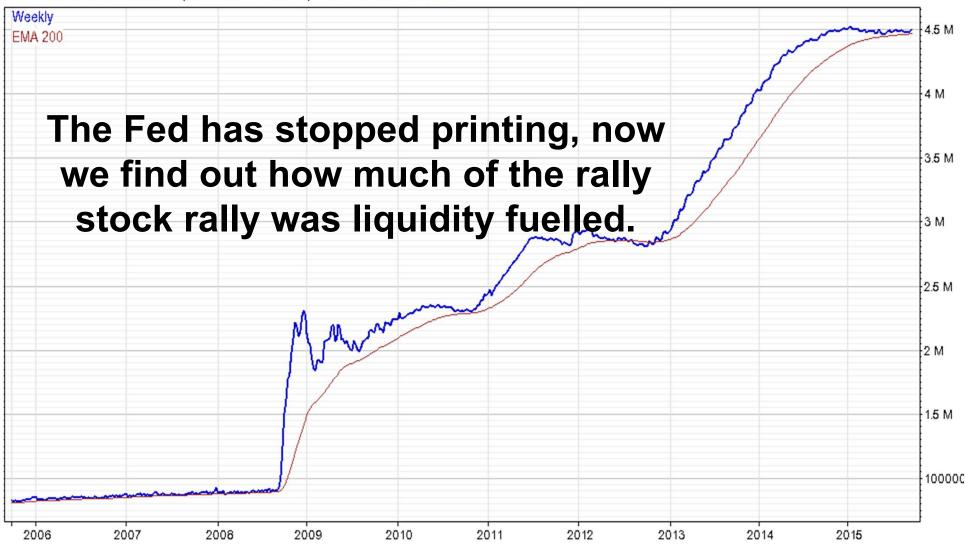


ECB Balance Sheet Total Assets (EBBSTOTA Index) 2602.314 15.03



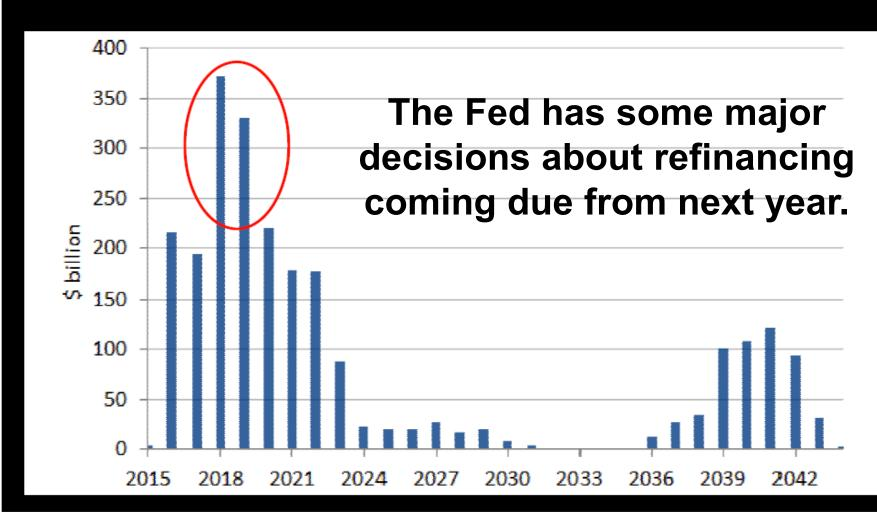


FED Bank Total Assets (FARBAST INDEX) 4497484.00 9675.0



Maturities of Fed-Held Treasuries Minimal for '15, Peak '18-'19





US 10yr Treasury Bond Yield (USGG10YR INDEX) 2.0508 -0.11

2015-09-29



www.fullertreacymoney.com

This website is © 2008-2015 Fuller Treacy Money plc. All rights reserved.

The **FT Money** Global Strategy Service Empowerment Through Knowledge

S&P 500 (SPX INDEX) 1884.09 -88.09





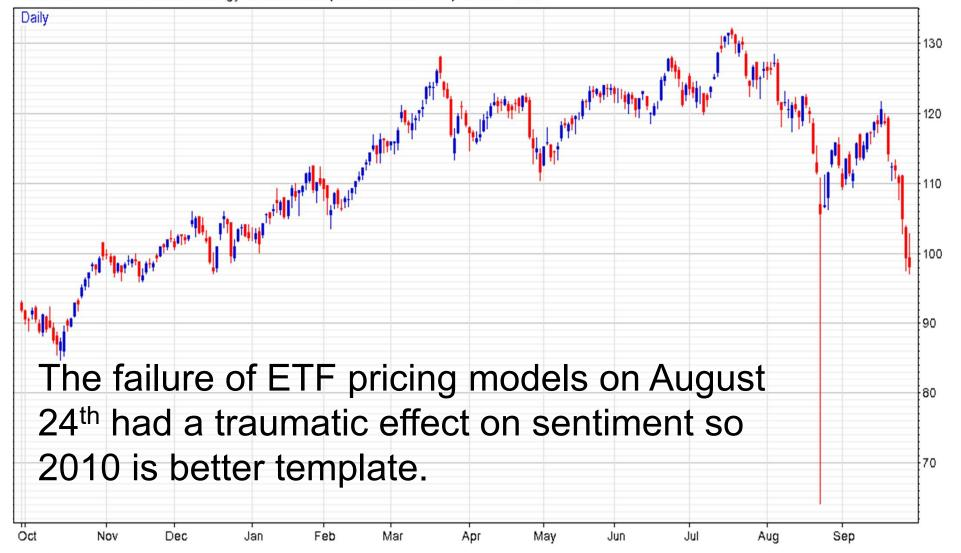
Empowerment Through Knowledge

S&P 500 (SPX INDEX) 1884.09 -47.25



Empowerment Through Knowledge

First Trust AMEX Biotechnology Index Fund (FBT US EQUITY) 97.90 -1.36





Empowerment Through Knowledge

S&P 500 (SPX INDEX) 1247.08 3.17





Empowerment Through Knowledge

S&P 500 (SPX INDEX) 1884.09 2.32





Empowerment Through Knowledge

Russell 2000 (RTY INDEX) 1083.907 -38.88





Empowerment Through Knowledge

Nasdaq 100 (NDX INDEX) 4083.372 -141.37





Empowerment Through Knowledge

OEX Volatility Index (VIX) (VIX INDEX) 26.83 3.21





Empowerment Through Knowledge





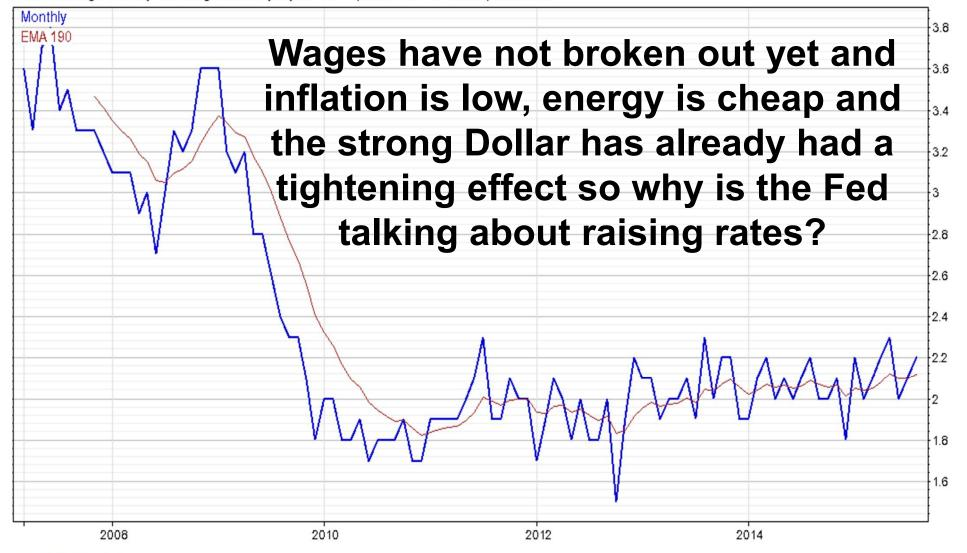
Empowerment Through Knowledge

Fed Funds Rate (FDTR INDEX) 0.25 0.0



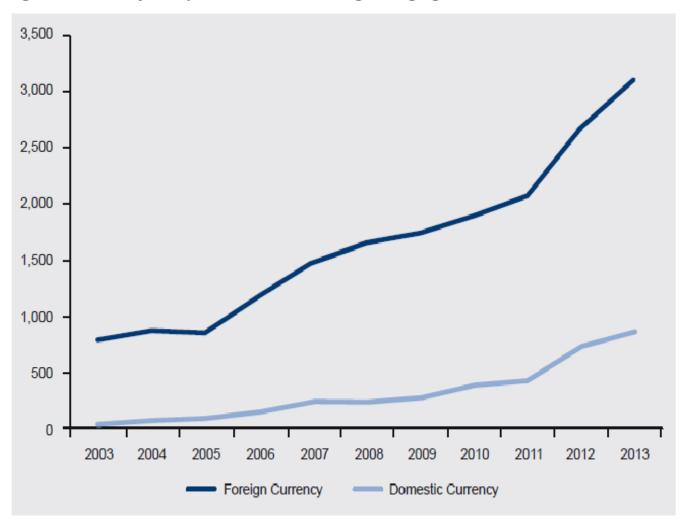
US Average Hourly Earnings All Employee YoY (AHE YOY% Index) 2.20 0.1

2015-08-31



The **FT Money** Global Strategy Service Empowerment Through Knowledge

Figure 2: Currency Composition of Outstanding Emerging Market Bonds

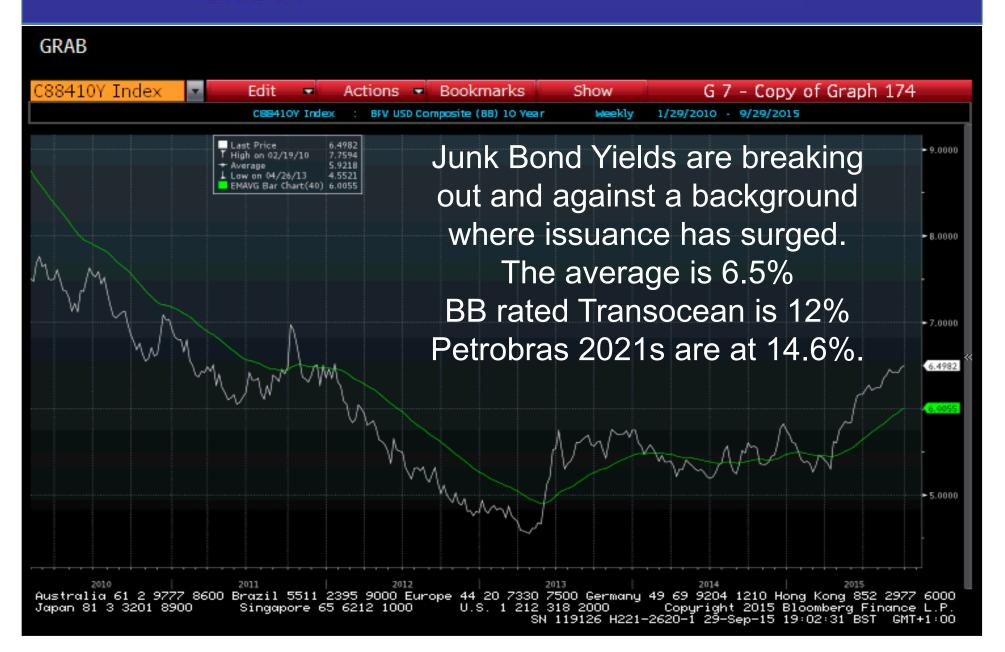


Could it be because ultralow rates have caused a misallocation of capital?

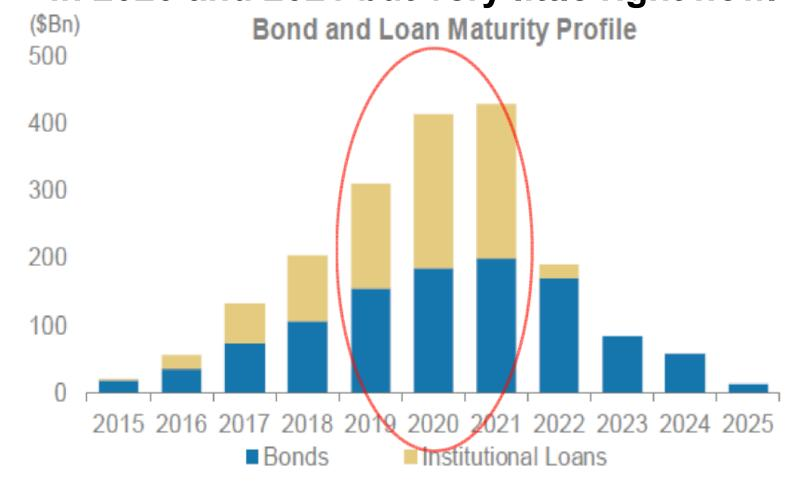
Emerging market bond issuers have behaved like the Dollar's bear market would last forever.



Empowerment Through Knowledge



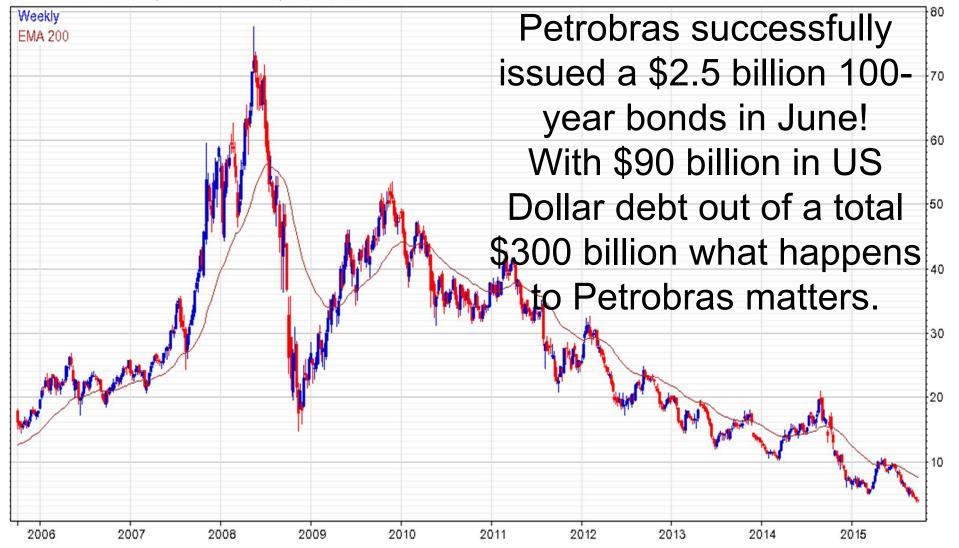
Corporations have a lot of debt to refinance in 2020 and 2021 but very little right now.





Empowerment Through Knowledge

Petroleo Brasileiro (PBR US EQUITY) 3.85 -0.23



BRL per 1 USD (BRL CMPN Curncy) 4.1086 0.49

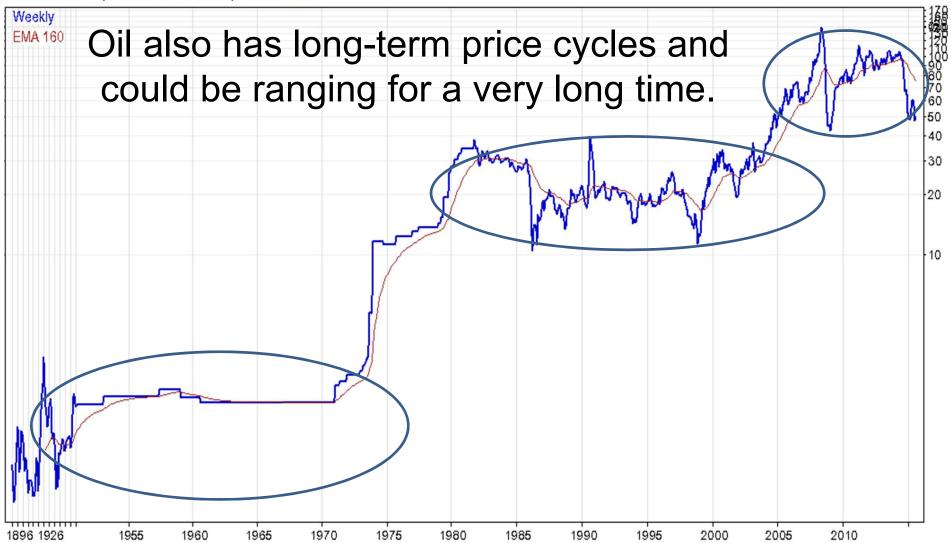




Empowerment Through Knowledge

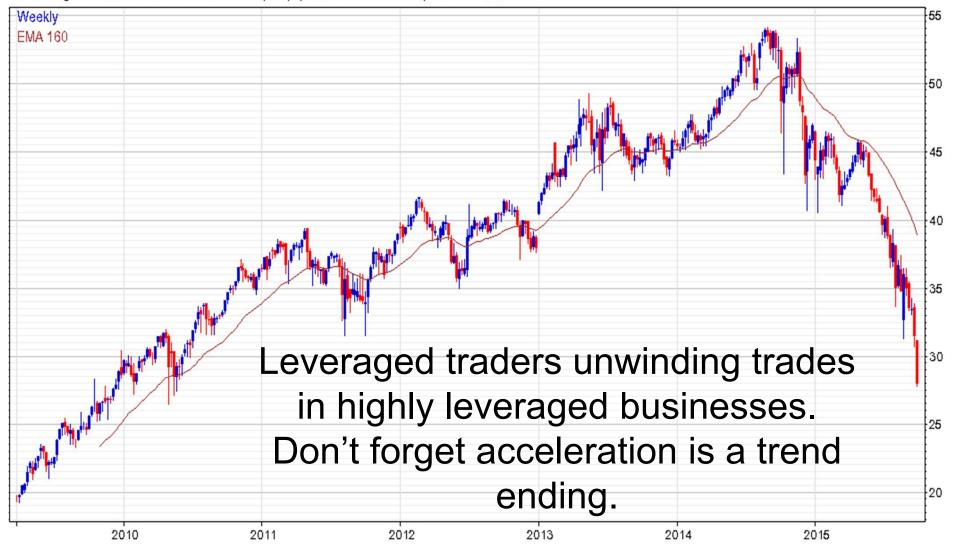
Historic Oil (OILPHIST INDEX) 49.20 2.08

2015-08-31



Empowerment Through Knowledge

JPMorgan Alerian MLP Index ETN (US) (AMJ US EQUITY) 27.94 -3.5





Empowerment Through Knowledge

CRB Continuous Commodity Index (Old CRB) (CCI INDEX) 388.3933 -4.96



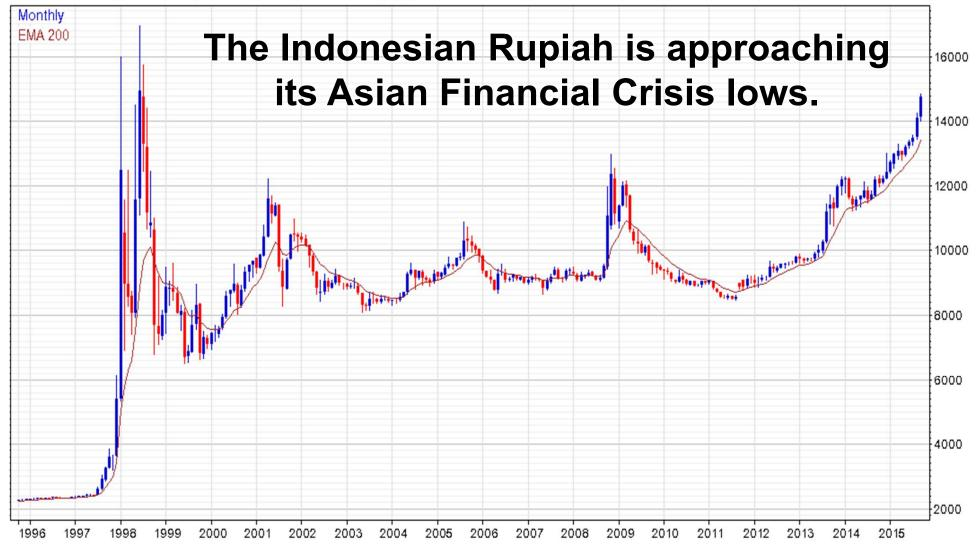


Empowerment Through Knowledge

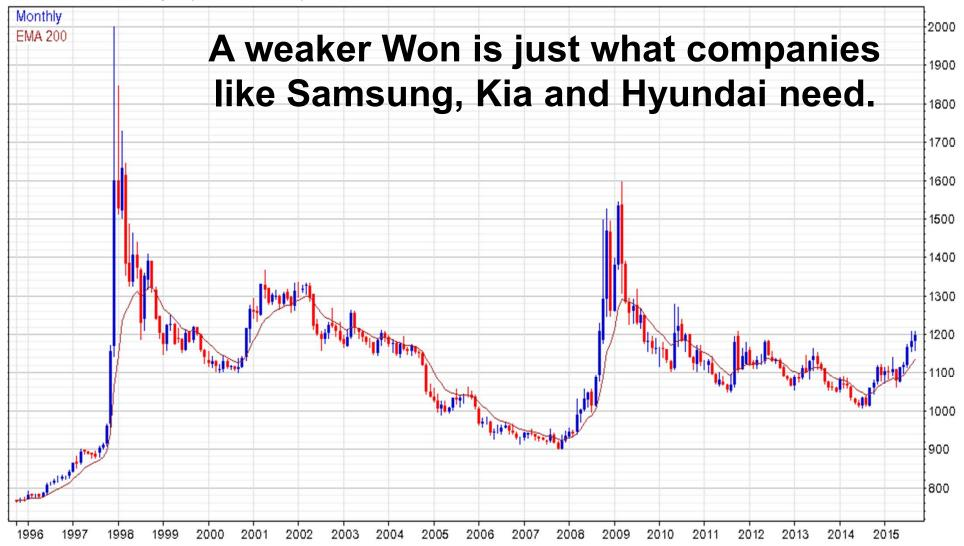
ZAR per 1 USD (ZAR CURNCY) 14.0644 0.79



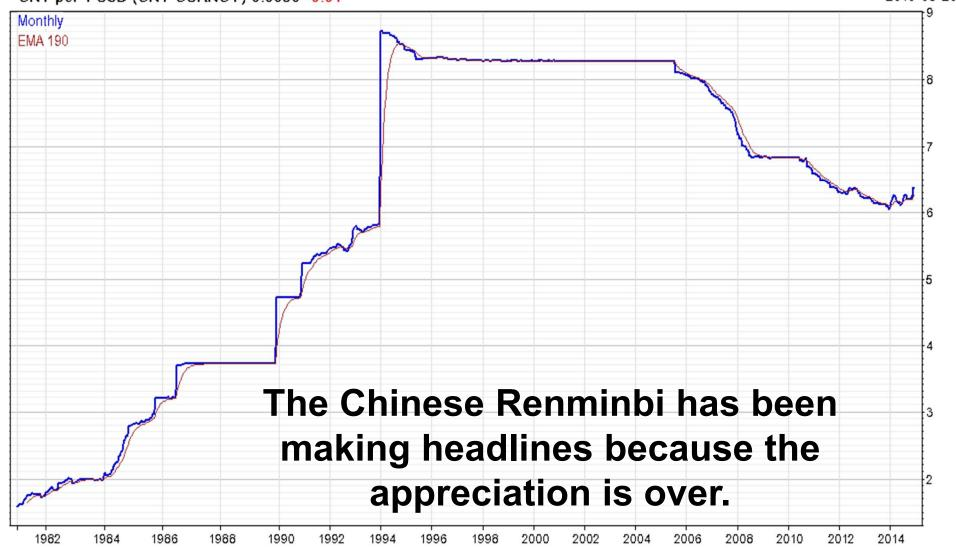
Indonesian Rupiah Spot (IDR CURNCY) 14741.00 646.0



South Korean Won Spot (KRW CURNCY) 1196.31 13.1



CNY per 1 USD (CNY CURNCY) 6.3659 -0.01



China Shanghai A-Shares (SHASHR INDEX) 3182.057 -56.98



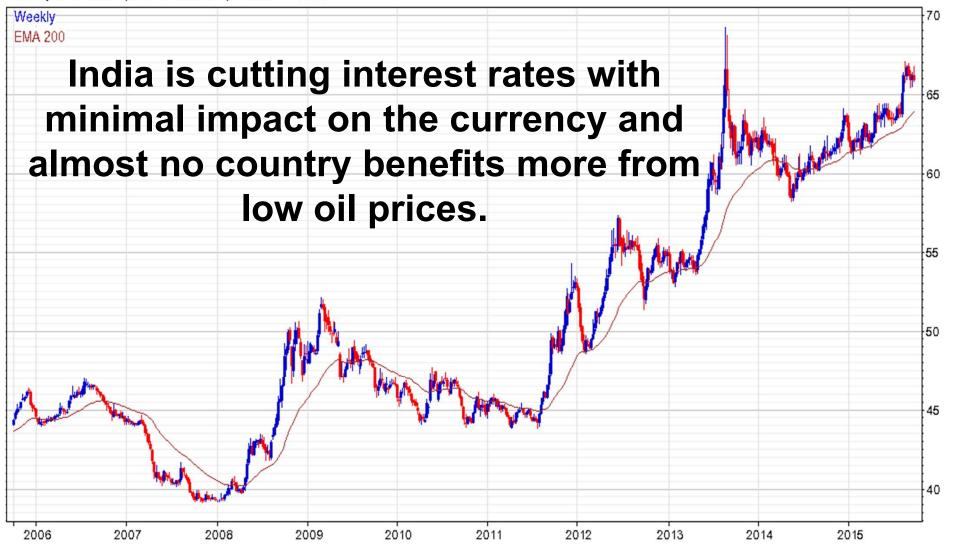


Empowerment Through Knowledge



The **FT Money** Global Strategy Service Empowerment Through Knowledge

INR per 1 USD (INR CURNCY) 65.934 -0.24





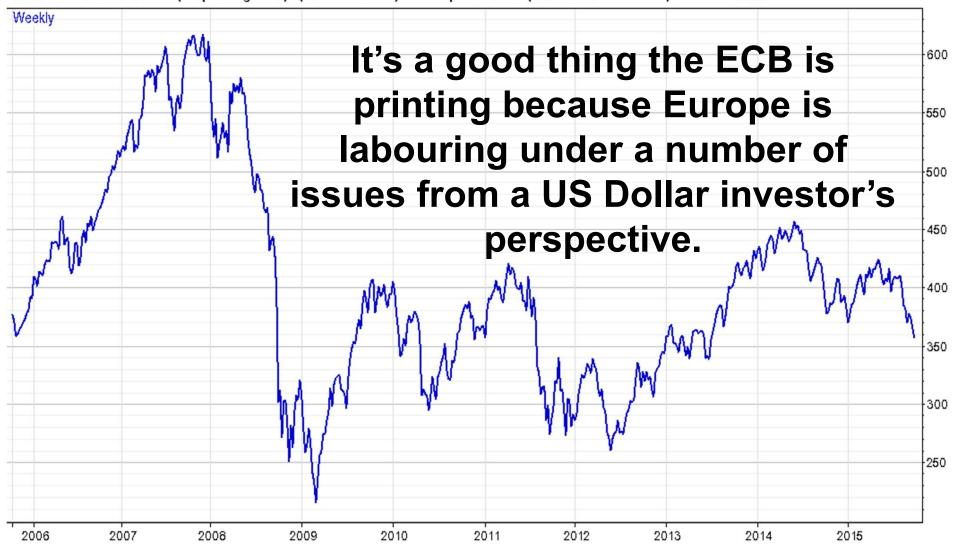
Empowerment Through Knowledge

India National (Nifty 50) (NIFTY INDEX) 7843.30 -25.2



The **FT Money** Global Strategy Service Empowerment Through Knowledge

Dow Jones Euro Stoxx (Cap Weighted) (SXXE INDEX) / EUR per 1 USD (USDEUR CURNCY) 357.21 -7.87

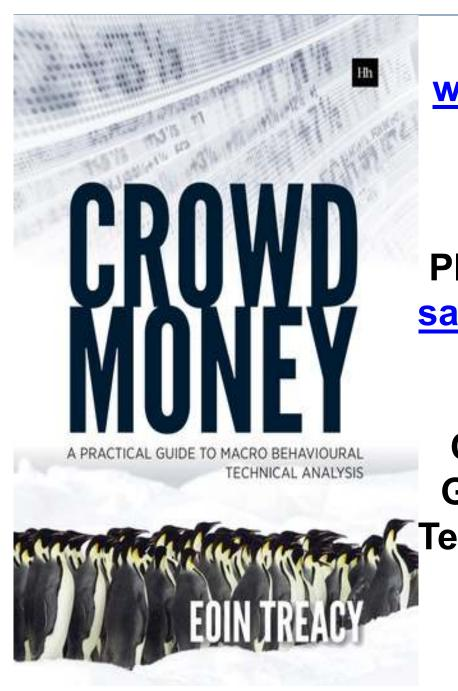




Empowerment Through Knowledge

London Spot Gold (GOLDS COMDTY) 1127.45 -18.95





Please visit us on www.Fullertreacymoney.com and sign up for our FREE Comment of the Day.

Please email Sarah Barnes at sarah@fullertreacymoney.com for a one-month free trial.

Crowd Money – A Practical Guide to Macro Behavioural Technical Analysis is available on Amazon.